



### **General characteristics**

- VISION TOUCH Control touch panel
- Large door handle with two positions for comfort, ease of use and safety
- Curved door glass with cool down function
- Hygienic cooking chamber with rounded inside corners
- Even baking thanks to the bi-directional fan
- Perfect illumination of the cooking chamber by means of halogen lights
- Double glass door that limits the escape of heat
- Run-off tray under the door for collecting condensed water
- Removable door seal
- WSS water saving system prevents high water consumption in all cooking modes
- Two position door catch (safety position)
- Integrated shower for easy cleaning which does not use softened water
- SDS service and diagnostic system- automatic evaluation of microprocessor error reports
- IPX5 protection
- Loading trolley included

### **Model characteristics**

- EASY COOKING Fast and simple control
- VISION AGENT Virtual help-mate
- ACTIVE CLEANING Automatic cleaning system
- TOUCH&COOK connect a program with a picture
- Coloured touch screen display
- Hot air 30 300 °C
- Combination 30 300 °C
- Steaming 30 130 °C
- 4 point temperature core probe
- Curved glass helps to cool down the outer door glass
- Delta T cooking, steaming
- Low temperature cooking
- Cook & Hold
- Regeneration
- Banquet system
- Programming up to 1000 programs with 20 steps
- speed ventilator
- Ventilator fan timing
- Separate rack timing
- Learn function

# Model: GVCC1221



## Independently ranked most energy efficient worldwide

- Fan Stop immediate stop of ventilator when doors opened
- Automatic preheating/cooling
- Autoclima steam saturation control
- Automatic start
- QuickView fast program overview
- Flap valve
- ACM (Automatic Capacity Management)
- ECO logic
- Double glass doors preventing heat escape
- Turbo steam function fast steam
- USB Plug-in
- LAN internet communication channel

#### Optional

- Safety door opening in two steps
- Optional voltage 3N~/230V/50Hz



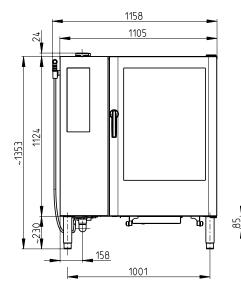
# 1800 013 123

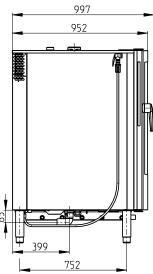
goldsteineswood.com.au

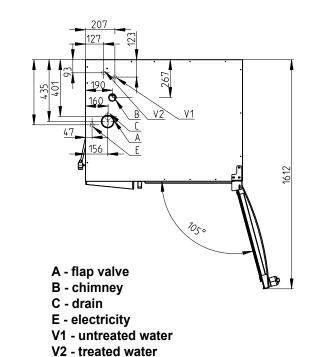


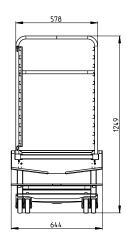


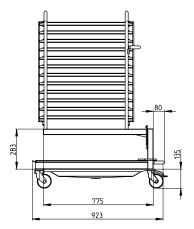
# Model: GVCC1221











TECHNICAL DATA	
Energy	electricity
Steam generation	injection
Capacity	12 trays GN2/1
Capacity of meals	400 - 600
Spacing [mm]	70
Dimensions (W x H x D) [mm]	1105 x 1353 x 997
Weight	197 kg
Total power	35 kW
Fuse protection	63 A
Voltage	3 phase + neutral
Water connection / drain [mm]	G 3/4" / 50
Temperature	30 - 300 °C

Goldstein Eswood continually works on improving our products, so dimensions may change without notice. For any construction critical dimensions please check with us.

### **GOLDSTEIN ESWOOD**

211 - 217 Woodpark Rd SMITHFIELD NSW 2164 T: 1800 013 123 F: 02 96045420 E: sales@goldsteineswood.com.au

goldsteineswood.com.au

serving those who serve the best for Serving those who serve the best for 1000 YEARS 1000 1911 - 2011